
Premium Swing and Gliding Door















- Thermo-fusion welded master frame.
- Elegantly Sculpted frame and sash
- Engineered sash corners for stability and strength.
- Glass is continuous wet glazed for weather tight seal.
- Matching fixed lite frames for transoms and side-lites.
- Operable side lite option with matching hardware.
- 4" top rail height, 4" stile width and 6" bottom rail height creates a traditional and elegant design.
- All frames and sashes are structurally reinforced with aluminum.
- Optional brick mold and j-channel extension.
- Rugged sill design.
- High performance weather seals.
- Available with non operable panel in 2,3 and 4 lite configurations.
- Meets or exceeds AAMA/NWWDA standards.
- Achieves a R-50 AMMA Rating.





# Replacement frame. 4 9/16" new construction frame with brick mold and nailing fin. 6 9/16" new construction frame with brick mold and nailing fin available.

## HIGH SECURITY

## Multi-Point Locking Systems

### **OPTIMUM SECURITY**

Exclusive Ultra-Strength Design featuring Solid Brass Hooks

### SPECIALLY ENGINEERED BEVELED HOOK

Compresses weatherseal as hook engages.

## HIGH STRENGTH STEEL LATCH AND DEAD BOLT

Maximum strength and security

### OPTIONAL FEATURE:

Additional top hook for added security for doors eight feet or taller.





**FRENCH** In-swing



**FRENCH** Out-swing

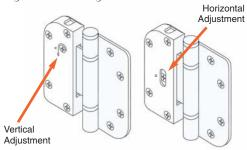


**CENTER HINGE** Left In-swing



**CENTER HINGE** Right Out-swing







- Thermo-fusion welded master frame.
- Elegantly sculpted frame and sash.
- Engineered sash corners for stability and strength.
- Glass is continuous wet glazed for weather tight seal.
- Matching fixed lite frames for transoms and side-lites.
- Integral raised screen track for easy operation
- 4" top rail height, 4" stile width and 6" bottom rail height creates a traditional and elegant design.
- All frames and sashes are structurally reinforced with aluminum.
- Rugged sill design.
- Heavy duty rollers for smooth operation.
- High performance weather seals.
- Available with non operable panel in 2, 3, and 4 lite configurations.
- Meets or exceeds AAMA/NWWDA standards.
- Rated for installation in Florida hurricane zone.
- Achieves an R-50 AAMA Rating.










## HIGH SECURITY Multi Locking Systems

- OPTIMUM SECURITY
   Exclusive Ultra-Strength Design featuring coated steel hooks
- EASY ALIGNMENT ADJUSTMENT Hooks are custom adjustable to each installation for optimun security.
- ADJUSTABLE KEEP RAILGuarantees proper lock engagement.
- ADDED SECURITY MECHANISM
   Insures door is properly closed prior to locking.



The Platinum Door is designed for optimum performance as well as lasting, weather resistant beauty. Security being equally important, we've engineered our doors with an exclusive multi-locking mechanism to withstand up to 1200 pounds of force.









Right & Left Operable



Center Operable - 3 Lite



## Hardware Styles & Finishes

The elegant hardware style of the Platinum series handles are available in many finishes to enhance any style architecture.



GLIDING DOOR Interior View



Solid Brass



Weather Resistant PVD



Antique Brass



Oil Rubbed Bronze



Weather Resistant Ultra



Bright Chrome



White





## Heat Reflective - Exterior Color Laminates

Exclusive heat reflective color laminates repel dirt and provide excellent weatherability, lower heat build-up temperatures, scratch and UV resistance.

This product features a limited lifetime warranty.

## Maintenance Free - Interior Wood Grain Laminates

Entry doors experience high traffic use... our realistic wood grain laminates offer the look of real wood with the added benefit of durability and scratch resistance.



Platinum series vinyl

doors offer solutions to

all your door needs...

from Sliding to Gliding...

any door... any size.

Each door is custom made

with the finest quality and

craftmanship for

maintenance free

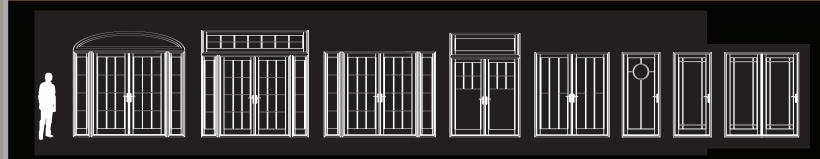
enjoyment for the life

of your home.

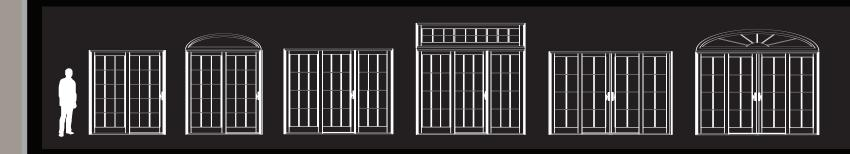
### Grids are installed within the insulated glass. The grids stay dirt-free for a lifetime and outside glass remains easy to clean.



## **Swing Door Configurations**



## **Gliding Door Configurations**



## **Decorative Grid Options:**















Dark Oak Interior



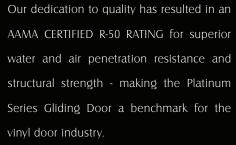
Cherry Wood Interior

Available in interior and exterior solid colors of White or Beige as well as our exclusive Chocolate Brown and Hunter Green Exterior Laminates.

## R-50 PERFORMANCE



Beauty and Strength come together in the Platinum Series In-Swing, Out-Swing and Gliding Door. The classic beauty of distinctive design combined with the strength of unsurpassed engineering technology make this door the perfect choice for rennovation as well as new construction applications.











For More information, Reach out today!

www.**STERGIS**.com (888) 783-7447



